


TDS PRODUCT IMAGE SHEET – CATEGORY > **BEARINGS, BUSHES, ROLLERS**

Image	TDS Part Number & Description	OE & Alternative Part References (WHERE FITTED)
	<p>ASY001B BOTTOM BEARING ASSY - Ø22mm ROLLER</p>	<p>215311 <i>Peters</i></p>
	<p>ASY002B BOTTOM BEARING ASSY - Ø25mm ROLLER</p>	<p>218065 <i>Peters</i></p>
	<p>ASY003B UNIVERSAL GUIDE SPINDLE LONG Ø30 ROLLER # ADJUSTMENT 60mm MIN 73mm MAX</p>	<p>H102250 <i>Deans</i> H105408 <i>Deans</i> 216292-KIT <i>Peters</i></p>
	<p>ASY004B UNIVERSAL GUIDE SPINDLE SHORT Ø30 ROLLER # ADJUSTMENT 48mm MIN 60mm MAX</p>	<p>216264-KIT <i>Peters</i> 0123268 <i>Deans</i> H102249, 106070 033889B-10A</p>
	<p>ASY005A BOTTOM BEARING ASSY – Ø32mm ROLLER</p>	<p>ASY005A <i>TDS</i></p>
	<p>ASY006B INLINE BOTTOM BEARING – Ø25mm ROLLER</p>	<p>75-22155 <i>Deans</i></p>

	<p>ASY007A INLINE BOTTOM BEARING – Ø22mm ROLLER</p>	<p>215144 <i>Peters</i></p>
	<p>ASY008A INLINE BOTTOM BEARING – Ø32mm ROLLER</p>	<p>D21059 <i>Deans</i></p>
	<p>ASY009B SOLO INLINE BOTTOM BEARING – Ø25mm ROLLER</p>	<p>ASY009B <i>TDS</i></p>
	<p>ASY010A SOLO INLINE BOTTOM BEARING – Ø32mm ROLLER</p>	<p>032024+5 <i>Deans</i></p>
	<p>ASY015A LONG INLINE BOTTOM BEARING – Ø22mm ROLLER</p>	<p>215957 <i>Peters</i> 215958 <i>Peters</i></p>
	<p>ASY013A TRI BOTTOM BEARING – Ø25mm ROLLER</p>	<p>C25245 <i>Deans</i></p>

	<p>ASY014A TRI BOTTOM BEARING – Ø32mm ROLLER</p>	<p>C23262 <i>Deans</i> C23632 <i>Deans</i> C44067 <i>Deans</i></p>
	<p>ASY018A M12x1.75 SPH PIVOT PLATE ASSY</p>	<p>024820 <i>Overton</i></p>
	<p>ASY011A M12x1.75 SPH PIVOT PLATE ASSY</p>	<p>022680 <i>Overton</i> 03717B-7 <i>Overton</i></p>
	<p>ASY019A Ø 10 SPH BEARING PLATE ASSY</p>	<p>045470 <i>Deans</i> D34018 <i>Deans</i> 031821 <i>Deans</i></p>
	<p>ASY020A M12x1.75 SPH PIVOT PLATE ASSY</p>	<p>100-0034-KIT <i>Peters</i></p>
	<p>ASY023T SPINDLE ASSY LONG=97xM16 Ø32 ROLLER</p>	<p>026426 Assy <i>Deans</i></p>
	<p>ASY024T SPINDLE ASSY SHORT =71xM16 Ø32 ROLLER</p>	<p>026425 Assy <i>Deans</i></p>

	<p>ASY029A M14 SPH BOTTOM ASSY 35mm HGT</p>	<p>216760-ASY <i>Peters</i></p>
	<p>ASY030A M14 SPH BOTTOM ASSY 24mm HGT</p>	<p>217631-ASY <i>Peters</i></p>
	<p>ASY031 Ø22 BEARING HOUSING ASSY</p>	<p>205580+90 <i>Peters</i></p>
	<p>ASY032T SPINDLE ASSY M12x64 Ø30 ROLLER SEE SPL015 = SPINDLE SEPARATELY</p>	<p>022648= <i>Overton</i> ASY032T <i>TDS</i></p>
 <p>ASY033</p>	<p>ASY033 RH SIDE No1 DOOR MOUNTED BOTTOM BEARING ASSY Ø32 ROLLER</p>	<p>0101567 <i>Deans</i></p>
 <p>ASY034</p>	<p>ASY034 LH SIDE No2 DOOR MOUNTED BOTTOM BEARING ASSY Ø32 ROLLER</p>	<p>0101568 <i>Deans</i></p>
	<p>ASY035T DOOR GUIDE SPINDLE Ø30x 94mm. M10 FIXING OFF SET</p>	<p>TBC <i>Bode</i></p>

	<p>ASY043 LH GUIDE BRKT+SPINDLE ASSY (LONG) - (BRK054+ASY003)</p>	<p>0104967 <i>Deans</i></p>
	<p>ASY044 RH GUIDE BRKT+SPINDLE ASSY (LONG) (BRK055+ASY003)</p>	<p>0104968 <i>Deans</i></p>
	<p>ASY065T SPINDLE ASSY LONG =97xM16 Ø32 ROLLER</p>	<p>ISAF</p>
	<p>ASY040 BOTTOM BEARING BRACKET Ø12 SPH BEARING (BRG046=12x22x7) KKT=Door System</p>	<p>H102923 <i>Deans</i></p>
	<p>BRG001A PLAIN NYLON BEARING Ø22mm</p>	<p>205580 <i>Peters</i></p>
	<p>BRG002A TOP HAT NYLON FLANGE BEARING Ø22mm</p>	<p>200377 <i>Peters</i></p>
	<p>BRG003A PLAIN NYLON BEARING Ø25mm</p>	<p>201421 <i>Peters</i></p>

	<p>BRG004B OILITE BEARING BUSH I/D 3/4" x 7/8" x 1"</p>	<p>203327 <i>Peters</i></p>
	<p>BRG007B M12x1.25 RH FEMALE RODEND</p>	<p>BRG007B <i>TDS</i></p>
	<p>BRG008B M10x1.5 LH MALE RODEND</p>	<p>203280 <i>Peters</i> B128 <i>Ventura</i></p>
	<p>BRG009B M10x1.5 RH MALE SPH RODEND</p>	<p>203281 <i>Peters</i> B127 <i>Ventura</i></p>
	<p>BRG010B M12x1.75 RH MALE SPH RODEND</p>	<p>203286 <i>Peters</i> 049651 <i>Deans</i></p>
	<p>BRG011B M16x1.5 RH FEMALE SPH RODEND</p>	<p>BRG011B <i>TDS</i></p>
	<p>BRG012B-ASSY 1/2 UNF RH MALE SPH RODEND ASSY</p>	<p>E11311 <i>Deans</i></p>

	<p>BRG013B-ASSY 7/16 UNF RH MALE SPH RODEND ASSY</p>	<p>E13306 <i>Deans</i></p>
	<p>BRG014B M12x1.75 LH MALE SPH RODEND</p>	<p>BRG014B <i>TDS</i></p>
	<p>BRG015B M14x2.0 RH MALE SPH RODEND</p>	<p>BRG015B <i>TDS</i></p>
	<p>BRG016B Ø10 X 8.0 DU BUSH</p>	<p>203323 <i>Peters</i></p>
	<p>BRG017B M16x2.0 RH MALE SPH RODEND</p>	<p>BRG017B <i>TDS</i></p>
	<p>BRG018B M14x2.0 LH MALE SPH RODEND</p>	<p>BRG018B <i>TDS</i></p>
 <p>BRG019B</p>	<p>BRG019B Ø 10mm SPH BEARING RACE O/D=26x10.5</p>	<p>041339 <i>Deans</i></p>

	<p>BRG021B Ø 14 SPH BEARING RACE O/D=34x13.5</p>	<p>216767 <i>Peters</i></p>
	<p>BRG022B Ø 25 FLANGED SPH NY-BEARING</p>	<p>0100559 <i>Deans</i> BRG022B <i>TDS</i></p>
	<p>BRG023B Ø 25 FLANGED SPH BEARING</p>	<p>216751 <i>Peters</i></p>
	<p>BRG024B Ø 12 FLANGED NY-BEARING</p>	<p>034616 <i>Deans</i></p>
	<p>BRG025B Ø 12 x 12 OILITE FLANGED BUSH</p>	<p>203352 <i>Peters</i></p>
	<p>BRG026B Ø 12 x 8 OILITE FLANGED BUSH</p>	<p>BRG026B <i>TDS</i></p>
	<p>BRG027B Ø 6 x 10 FLAP NY-FLANGED BUSH</p>	<p>BRG027B <i>TDS</i></p>

	<p>BRG029B Ø 16 x 20 x 18od NY-SLEEVE CLUTCH BEARING</p>	<p>BRG029B TDS</p>
	<p>BRG030B Ø 12 x 20 x 14od NY-SLEEVE HINGE BEARING</p>	<p>BRG030B TDS</p>
	<p>BRG031B Ø 1/2x1/2 DU BUSH</p>	<p>200362 Peters</p>
 <p>BRG035</p>	<p>BRG035 TOP NYLON BEARING</p>	<p>034641 Deans</p>
	<p>BRG036 Ø 16 FLANGED NY-BEARING ID=16x6 (CYLINDER REAR)</p>	<p>BRG036 TDS (OPTARE OLYMPUS DD)</p>
	<p>BRG037 Ø 14 SPH BEARING KGLM-14 OD=28x13.5 (Fits on ASY025)</p>	<p>0100605 Deans</p>
 <p>BRG040D</p>	<p>BRG040D RODEND - PDS CYLINDER</p>	<p>200362 Peters</p>

 <p>BRG045</p>	<p>BRG045 STEELBEARING SLEEVE Ø 19-16x40 DEANS CYLINDER BRACKET</p>	<p>BRG045 TDS</p>
	<p>BRG046 Ø 12 SPH BEARING EGLM-12 OD=22x7 (Fits into ASY040 & ASY027)</p>	<p>0100606 Deans</p>
	<p>BRG048 NYLON SHELFPLATE BEARING</p>	<p>220137 Overton</p>
	<p>BRG050F RH BEARING PLATE PDS REPLACES OE EXTRUSION PART </p>	<p>200273 Peters</p>
	<p>BRG051F LH BEARING PLATE PDS REPLACES OE EXTRUSION PART </p>	<p>200274 Peters</p>
	<p>BRG052 USED TO CONVERT TDS SPH BRG 25mm SHELFPLATE TO STD BRG TOP HAT TYPE 22mm BRG002 FIXING CNTRE=76 x 8.5slots</p>	<p>BRG052 TDS Electric folder</p>
	<p>BRG055 M14x1.5 MALE xSTUD M10x1.0 FINE THREAD</p>	<p>80071 Deans POST-1995</p>

	<p>BRG056 M18 MALE x STUD=M10x1.5 MALE FINE THREAD B10B</p>	<p>80073 Deans PRE-1995</p>
	<p>BRG057B M6x1.0 RH SPH FEMALE RODEND</p>	<p>D26185 Deans Rodend Only 0103479 Deans (IG)</p>
	<p>BRG058 Ø 6 PLUG SLIDER LOWER SHAFT GUIDE RADIAL BEARING OD=19x6</p>	<p>0102265 Deans (E200 DEANS PS)</p>
	<p>BRG061B M8 x 1.25 RH MALE SPH RODEND</p>	<p>BRG061B TDS</p>
	<p>BRG062B M8 x 1.25 LH MALE SPH RODEND</p>	<p>BRG062B TDS</p>
	<p>BRG063B M12 X 1.75 RH FEMALE SPH RODEND</p>	<p>BRG063B TDS</p>
	<p>BRG064 Ø 16mm DIA SPH BEARING RACE</p>	<p>0100287 Deans</p>


	<p>BRG065 CLOSED SLIDE CARRIAGE BEARING</p>	<p>048492 Deans (E200 DEANS PS)</p>
	<p>BRG066 OPEN SLIDE CARRIAGE BEARING</p>	<p>H110116-010675 Deans (E200 DEANS PS)</p>
	<p>BRG068B Ø 10 x 6 x 12od NY-SLEEVE</p>	<p>0101454 Deans Plug slider lower arm</p>
	<p>BRG070-01-KIT DOUBLE LINK TRANSVERSE LINK ASSY</p>	<p>H102623 Deans (E200 DEANS PS)</p>
	<p>BRG071 M14 X 1.5 FEMALE TO Ø16 SPH ROD END DEANS USED REDUCER TO Ø16 TO Ø12</p>	<p>0108269 Deans NOW GO TO BRG080 M14 X 1.5 FEMALE TO Ø12 SPH ROD END</p>
	<p>BRG072 Ø 20 ROLLER BEARING OD=42x12</p>	<p>048484 Deans (E200 DEANS PS ROLLER CARRIAGE)</p>
	<p>BRG073-KIT-02 M16x2 to M12x1.75 MALE SPH ROD END WITH FIXINGS</p>	<p>Universal Part For Plug Door Pivot Arms</p>

	<p>BRG073-KIT-01 M16x2 to M12x1.75 MALE SPH ROD END WITH FIXINGS</p>	<p>Universal Part For Plug Door pivot arms. See also BRK070-28, RUB045, SAB040</p>
	<p>BRG074 7/16"UNF LH MALE SPH RODEND</p>	<p>E13307 & 013307 <i>Deans</i></p>
	<p>BRG075B M12 X 1.75 LH FEMALE SPH RODEND</p>	<p>BRG075B <i>TDS</i></p>
	<p>BRG076 ALTERNATIVE LINKBALL JOINT FOR TBS12</p>	<p>BRG076 <i>TDS</i></p>
	<p>BRG077B M10x1.5 RH FEMALE SPH ROD END</p>	<p>BRG077 <i>TDS</i></p>
	<p>BRG078B M10 X 1.5 LH FEMALE SPH ROD END</p>	<p>BRG078B <i>TDS</i></p>
	<p>BRG080 M14x1.5 RH FEMALE THREAD TO Ø12 SPH ROD END</p>	<p>(0108268) Deans M14x1.5 RH FEMALE THREAD TO Ø16 SPH ROD END WITH REDUCER TO Ø12 SPH</p>

	<p>BRG081B \varnothing 16 x 20 x 22od NY-SLEEVE</p>	<p>BRG081B TDS Centre cranks arm</p>
	<p>BRG082 M14x1.5 RH MALE TRACK RODEND M10x1.5 STUD</p>	<p>B400007 BCE</p>
	<p>BRG083 M14x1.5 LH MALE TRACK RODEND M10x1.5 STUD</p>	<p>B400024 BCE</p>
	<p>BRG085 M10 IGUBALL FEMALE RODEND</p>	<p>218058 Peters</p>
	<p>BRG086 BCE PIVOT ARM BALL JOINT ASSY</p>	<p>B600216 BCE</p>
	<p>BRG090 PIVOT BRACKET & BEARING POST</p>	<p>B705073 BCE</p>
	<p>BRG091 \varnothing10x\varnothing33.5x39 BEARING BUSH For spring=SPG024 For bearing pin=BRG092</p>	<p>372138A0 Masats</p>

	<p>BRG092 Ø10xØ33.5x39 BEARING PIN For spring=SPG024 For bearing bush=BRG091</p>	<p>870137C0 Masats</p>
	<p>BRG096 M16x2 BODY-M12x1.75 STUD BALL JOINT</p>	<p>10050.04.0 ISAF (OPTARE VERSA – ISAF DOOR)</p>
	<p>KIT015 3 HOLE DOOR GUIDE BRACKET SPINDLE KIT</p>	<p>200285/288 Peters</p>
	<p>KIT016 4 HOLE DOOR GUIDE BRACKET SPINDLE KIT</p>	<p>200298 Peters</p>
	<p>L500-05-ASSY-01 Ø 14 UPPER BEARING BRACKET ASSY</p>	<p>L500-05-ASSY-01 TDS (ALL OPTARE – TDS DOOR)</p>
	<p>L500-09-ASSY-01 Ø 14 LOWER BEARING BRACKET ASSY</p>	<p>L500-09-ASSY-01 TDS (ALL OPTARE – TDS DOOR)</p>
	<p>RLR001A Ø 22mm O/DIA X 17mm Ø 12.75mm I/DIA NYLON ROLLER FOR BOTTOM BEARING</p>	<p>205606 Peters</p>

	<p>RLR002A Ø 25mm O/DIA X 17mm Ø 12.75mm I/DIA NYLON ROLLER FOR BOTTOM BEARING</p>	<p>200435/200547 <i>Peters</i> E22156 <i>Deans</i></p>
	<p>RLR003A Ø 32mm O/DIA X 17mm Ø 12.75mm I/DIA NYLON ROLLER FOR DEANS BOTTOM BEARING</p>	<p>026437 <i>Deans</i></p>
	<p>RLR004A Ø 30mm O/DIA X 16mm Ø 12.75mm I/DIA NYLON ROLLER FOR EARLY PETERS GUIDE SPINDLES</p>	<p>205751 <i>Peters</i> 215593 <i>Peters</i></p>
	<p>RLR005A Ø 32mm O/DIA X 17mm Ø 9.65mm I/DIA NYLON ROLLER FOR DEANS GUIDE SPINDLES</p>	<p>E32682 <i>Deans</i></p>
	<p>ROD002-290-01 M12x360CTRS SPH LINK ROD ASSY KIT # OTHER SIZE/RODEND OPTIONS AVAILABLE</p>	<p>ROD002-290-01 <i>TDS</i></p>
	<p>A441</p>	<p>A441 <i>Ventura</i></p>
 <p>A841</p>	<p>A841 Ø10 BEARING ROLLER 6000 LLU. OD=26x8</p>	<p>A841 <i>Ventura</i></p>

	<p>A925 GUIDE ROLLER LR 202 2RSR</p>	<p>A925 <i>Ventura</i></p>
	<p>A937 Ø10 DOOR SPACER ID=10.0x15. OD=15.0 F= Ø20x4</p>	<p>A937 <i>Ventura</i></p>
	<p>B253 Ø16 NYLON BEARING BUSH ID=16x22. OD=22 F= Ø30x2.5</p>	<p>B253 <i>Ventura</i> <i>(DOORSHAFT TOP ARM)</i></p>
	<p>B688 PIVOT BOLT 16xM10 (PS)</p>	<p>B688 <i>Ventura</i> <i>(PS BOTTOM SUPPORT ASSY)</i></p>
	<p>B689 PS SHAFT BEARING BUSH IB=16.5. OD=21-23 LG=24. F= Ø 30x3.0</p>	<p>B689 <i>Ventura</i> <i>(PS DOORSHAFT)</i></p>
	<p>B708 Ø12 BEARING BUSH MFM-1216-10 ID=12.5x10. OD=16.25 F=22x2</p>	<p>B708 <i>Ventura</i> <i>(RS DOOR MECHANISM)</i></p>
	<p>B711 M8x1.25 RH MALE SPH RODEND (BRONZE BUSH)</p>	<p>B711 <i>Ventura</i> BRG061 <i>TDS</i> <i>(PS CONNECTOR RODS)</i></p>

	<p>B712 M8x1.25 LH MALE SPH RODEND (BRONZE BUSH)</p>	<p>B712 <i>Ventura</i> BRG062 <i>TDS</i> (PS CONNECTOR RODS)</p>
	<p>C519 CONNECTING ROD M8x50</p>	<p>C519 <i>Ventura</i> PLAXTON PRESIDENT DD PS</p>
	<p>D105 GUIDE ROLLER Ø12 ROLLER BEARING OD=30x8</p>	<p>D105 <i>Ventura</i></p>
	<p>D107 Ø12 BEARING BUSH ID=12x7. OD=14 F=19.75x1.0</p>	<p>D107 <i>Ventura</i></p>
	<p>D112 Ø 25 BEARING BLOCK FLCTEY # FIXINGS = H425 Bolt, A808 Nut & D870 Lock Disc</p>	<p>D112 <i>Ventura</i> (IG3 DOORSHAFT ASSYS)</p>
	<p>D552 Ø24 ROLLER ASSY ID=14x12</p>	<p>D552 <i>Ventura</i> DOORSHAFT ROLLER ASSY (LOWER ARM)</p>
	<p>D760 SPACER 16/10 L23.5</p>	<p>D760 <i>Ventura</i> Bluebird Pneumatic Extended, Bluebird Pneumatic, Bluebird Electrical, Mellor Orion Electric</p>

	<p>D803 LOCATING BUSH</p>	<p>D803 <i>Ventura</i> (PS BOTTOM SUPPORT ASSY)</p>
	<p>E456 Ø25 GUIDE ROLLER OD=25x6.75. ID=18</p>	<p>E456 <i>Ventura</i></p>
	<p>E464 Ø16 HYLON BEARING ID=16x9. OD=18 F=23.75x1</p>	<p>E464 <i>Ventura</i></p>
	<p>E515 CONNECTING ROD M8x50 ASSY</p>	<p>E515 <i>Ventura</i> WRIGHTBUS ECLIPSE SD PS + STREETCAR PS, ADL E200 SD PS, PLAXTON PRESIDENT DD PS, OPTARE SD TEMPO PS, POLISH SCANIA OMNICITY DD PS, MCV DD EVOSETI PS2</p>
	<p>E529 Ø10 GUIDE ROLLER LR 200 2RSR PS OD=30x9</p>	<p>E529 <i>Ventura</i> WRIGHTBUS NBFL DD PS</p>
	<p>F169 CONNECTING ROD M8x75 ASSY</p>	<p>F169 <i>Ventura</i> WRIGHTBUS GEMINI DD PS</p>
	<p>F170 CONNECTING ROD M8x120 ASSY</p>	<p>F170 <i>Ventura</i> WRIGHTBUS GEMINI DD PS</p>

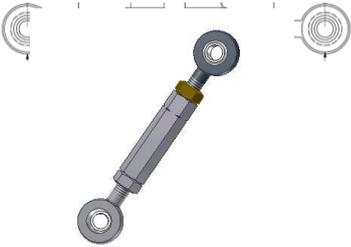
	<p>F230 CONNECTING ROD M8x90 ASSY</p>	<p>F230 <i>Ventura</i> WRIGHTBUS GEMINI DD PS</p>
	<p>F640 FLANGED BEARING BUSH Ø8x10 OD=10</p>	<p>F640 <i>Ventura</i> IG3 FLAPS</p>
	<p>F681 Ø14 PLAIN SPH BEARING DIN648 GE14 ID=14. OD=28x13.35</p>	<p>F681 <i>Ventura</i> IG3/4 TOP DOORSHAFT ARMS</p>
	<p>G215 BEARING BUSH 15</p>	<p>G215 <i>Ventura</i></p>
	<p>G951 PIVOT BOLT 21DIA M10</p>	<p>G951 <i>Ventura</i></p>
	<p>G968 BUSH DIA 16-10 L=14</p>	<p>G968 <i>Ventura</i> WRIGHTBUS IG4</p>
	<p>H072 IG3 SHAFT BEARING BUSH IB=21. OD=29.25-30 LG=30. F= Ø 38x5</p>	<p>H072 <i>Ventura</i> WRIGHTBUS IG3 DOORSHAFTS</p>

	<p>H074 Ø12.4 NYLON BEARING BUSH Bore =12.4 OD=16.25 LG=10, F= Ø22 x 2.0 thk</p>	<p>H074 <i>Ventura</i> (DOORSHAFT BEARING BUSH IG3 LOWER BRACKET)</p>
	<p>H080 CONNECTING ROD END M8</p>	<p>H080 <i>Ventura</i> WRIGHTBUS PS2</p>
	<p>H096 PIVOT BOLT M12</p>	<p>H096 <i>Ventura</i></p>
	<p>H119 SPACER BUSH 30</p>	<p>H119 <i>Ventura</i></p>
	<p>H750 Ø 26mm PSP ROLLER ASSY OD=26x10. ID=21x8 (D755+D758) # ASSOCIATED PARTS: D760 SPACER, B706 BOLT</p>	<p>H750 <i>Ventura</i></p>
	<p>H780 GUIDE RING – SPIRAL CABLE</p>	<p>H780 <i>Ventura</i></p>
	<p>H818 LINEAR BEARING - RS</p>	<p>H818 <i>Ventura</i> BLUEBIRD ORION RS</p>

	<p>I162 IG4 SHAFT BEARING BUSH IB=21. OD=32-33 LG=30. F=Ø38x5</p>	<p>I162 <i>Ventura</i> ADL IG3 DOORSHAFTS ALL IG4 DOORSHAFTS (2010>) NBFL IG4 PLAT, NBFL IG4 PS</p>
	<p>I220 PIVOT POINT BOLT SHORT (IG3) # BEARING BUSH = H074</p>	<p>I220 <i>Ventura</i></p>
	<p>I221 RING</p>	<p>I221 <i>Ventura</i></p>
	<p>I261 BEARING BUSH bore Ø16x16.88xØ18 Flange Ø24 x 1.0 thk</p>	<p>I261 <i>Ventura</i> WRIGHTBUS PS</p>
	<p>I274 BUSH DIA o/d=12, i/d=9, L=9.5</p>	<p>I274 <i>Ventura</i> WRIGHTBUS PS2</p>
	<p>I653 bore Ø8.0x5.5 x Ø10 Flange Ø15.0 x 0.87 thk</p>	<p>I653 <i>Ventura</i></p>
	<p>I714 GUIDING SHAFT ASSY 106 Lg -96ctr x Ø28 with CABLE ENTRY # ROLLER ASSY = J301</p>	<p>I714 <i>Ventura</i> EAST LANCS SD/DD IG3 , MCV SD IG4, ADL E200 SD IG4 + E400 DD IG4 (SENS EDGE CABLE ENTRY ONLY)</p>


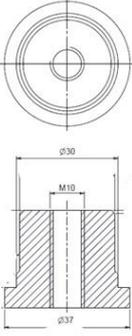
	<p>I830 PSP CONNECTOR ROD M8 (ADL E200+400/SCANIA)</p>	<p>I830 <i>Ventura</i> ADL E200 SD PS + E400 DD PS, OPTARE SD VERSA PS, POLISH SCANIA OMNICITY DD PS</p>
	<p>I893 GUIDING SHAFT ASSY 99 Lg-89ctr x Ø28 with CABLE ENTRY # ROLLER ASSY = J301</p>	<p>I893 <i>Ventura</i> ADL E400 DD IG3, POLISH SCANIA OMNICITY DD IG3</p>
	<p>I989 GUIDING SHAFT ASSY 87 Lg-78ctr x Ø28 with CABLE ENTRY # ROLLER ASSY = J301</p>	<p>I989 <i>Ventura</i> WRIGHTBUS DD DUBLIN + GEMINI DD IG4 + NBFL DD IG4/IG4 PLAT, ADL E300 SD IG3 + DD E400+500 IG3 DUBLIN, TEMSA SD IG4, MCV DD EVOSETI (SENS EDGE CABLE ENTRY)</p>
	<p>J015 CONNECTING ROD M8 X 735 RS ASSY</p>	<p>J015 <i>Ventura</i></p>
	<p>J301 Ø28mm IG GUIDE ROLLER ASSY (E503+504)</p>	<p>J301 <i>Ventura</i> (ALL VS GUIDING SHAFT ASSYS)</p>
	<p>J405 CATCH BLOCK BOTTOM SUPPORT PS</p>	<p>J405 <i>Ventura</i> ADL E200 (MAY11-DEC13)</p>

	<p>K651 LINEAR BEARING 30mm KS30-B-PP</p>	<p>K651 <i>Ventura</i> WRIGHTBUS PS2</p>
	<p>J796 PS CABLE ROLLER ASSY (A841+B471)</p>	<p>J796 <i>Ventura</i></p>
	<p>K437 PS SPINDLE ROLLER ASSY (D134+D136)</p>	<p>K437 <i>Ventura</i></p>
	<p>K581 CONNECTING ROD END M8</p>	<p>K581 <i>Ventura</i> WRIGHTBUS PS2</p>
	<p>K992 Ø30 PS ROLLER ASSY OD=30x15. ID=10 (A841+B442)</p>	<p>K992 <i>Ventura</i></p>
	<p>L067 (J302) GUIDE ROLLER ASSY 85Lg-75ctrs x Ø28 # ROLLER ASSY = J301</p>	<p>L067 <i>Ventura</i> WRIGHTBUS ECLIPSE SD IG3 + GEMINI DD IG4, E300 SD IG3, ADL E400 DD IG3, EAST LANCS SD & DD IG3, MCV SD 112/124RLE IG4 (NO CABLE ENTRANCE)</p>
	<p>L535 BUSH DIA12-8 L=86</p>	<p>L535 <i>Ventura</i> WRIGHTBUS IG4</p>

	<p>L538 PLATE PLAIN BEARING</p>	<p>L538 <i>Ventura</i></p>
	<p>L560 CONNECTING ROD RS 700</p>	<p>L560 <i>Ventura</i> WRIGHTBUS NBFL DD IG4 PLAT</p>
	<p>L744 BEARING POINT (IG4 FLAP)</p>	<p>L744 <i>Ventura</i> (ALL IG4 DOOR FLAPS)</p>
	<p>L745 Ø8 BEARING BUSH ID=8.25x12. OD=9.12 F=13x0.42</p>	<p>L745 <i>Ventura</i> (ALL IG4 DOOR FLAPS)</p>
	<p>L559 CONNECTING ROD M8x700 RS ASSY</p>	<p>L559 <i>Ventura</i> WRIGHTBUS NBFL DD IG4/IG4 PLAT</p>
	<p>L782 Ø12.35 NYLON BEARING BUSH MFM ID=12.35x8 OD=18.0 F= Ø23.75x2.9</p>	<p>L782 <i>Ventura</i></p>

	<p>L886 PIVOT POINT BOLT SHORT (IG4)</p> <p># BEARING BUSH = H074</p>	<p>L886 <i>Ventura</i></p>
	<p>L805 BEARING LOCK FLCTEY</p>	<p>L805 <i>Ventura</i></p>
	<p>M117 CONNECTING ROD M8x955 RS ASSY</p>	<p>M117 <i>Ventura</i> BLUEBIRD SD RS</p>
	<p>M195 BUSH DIA=20-16 L=25 POM</p>	<p>M195 <i>Ventura</i> WRIGHTBUS IG4</p>
	<p>N446 THREAD ROD ASSY M6x60</p>	<p>N446 <i>Ventura</i></p>
	<p>O101 BEARING BUSH POTENTIOMETER</p>	<p>O101 <i>Ventura</i></p>

	<p>O102 POTENTIOMETER BUSH IG4</p>	<p>O102 <i>Ventura</i></p>
	<p>O731 GUIDE BLOCK</p>	<p>O731 <i>Ventura</i> NBFL IG PLATFORM</p>
	<p>P261 CATCH BLOCK BOTTOM SUPPORT</p>	<p>P261 <i>Ventura</i> WRIGHTBUS PS2</p>
	<p>S878 CONNECTING ROD M8</p>	<p>S878 <i>Ventura</i> WRIGHTBUS PS2</p>
	<p>T500 CONNECTING ROD M8x41 ASSY</p>	<p>T500 <i>Ventura</i> WRIGHTBUS PS2</p>
	<p>T896 CONNECTING ROD M8x50 ASSY</p>	<p>T896 <i>Ventura</i> WRIGHTBUS NBFL DD PS</p>
	<p>VA0317 GUIDING SHAFT ASS. 98mm LG x M10 # ROLLER ASSY = J301</p>	<p>VA0317 <i>Ventura</i> ADL E200/E400 EV</p>

	<p>VA0633 Roller Guiding Shaft</p>	<p>VA0633 <i>Ventura</i></p>
	<p>VA0634 Bearing Bush GSM</p>	<p>VA0634 <i>Ventura</i></p>
	<p>VA0948 SPINDLE NUT</p>	<p>VA0948 <i>Ventura</i> ADL E200/E400 EV PSE</p>
	<p>VA1108 SPRING BUSH</p>	<p>VA1108 <i>Ventura</i></p>
	<p>VA1617 Bush 12-05 L=16</p>	<p>VA1617 <i>Ventura</i></p>
	<p>VA2778 Bearing Bush GFM</p>	<p>VA2778 <i>Ventura</i></p>